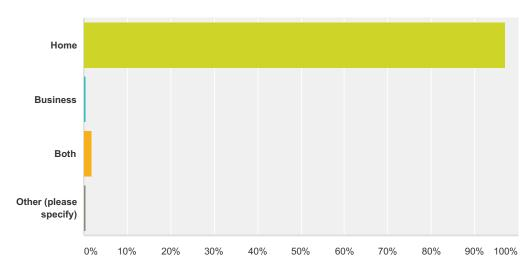
Q1 Please provide your name, address and postcode: (Please type in your answer)

Answered: 417 Skipped: 6

Answer Choices	Responses	
Name	95.44%	398
Road Name	95.92%	400
House Number or Name	96.88%	404
Postcode	99.28%	414

Q2 Is this property your: (Please select one option only)

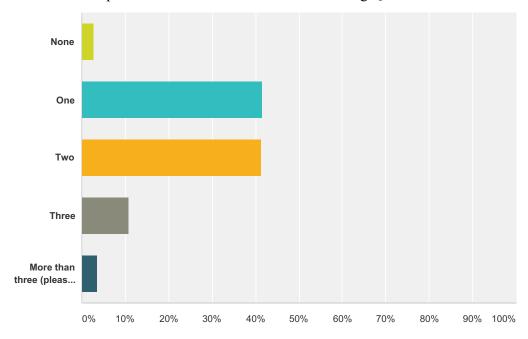
Answered: 415 Skipped: 8



Answer Choices	Responses	
Home	97.11%	403
Business	0.48%	2
Both	1.93%	8
Other (please specify)	0.48%	2
Total		415

Q3 How many vehicles are there in the above household/business/other? (Please tick one option only)

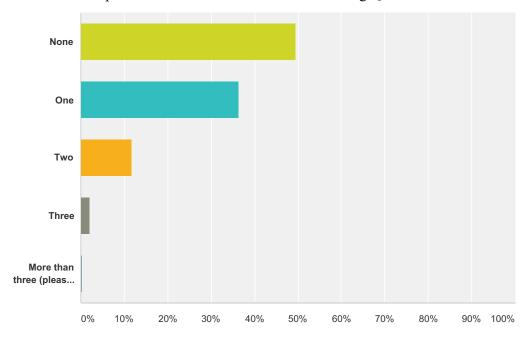
Answered: 412 Skipped: 11



Answer Choices	Responses	
None	2.67%	11
One	41.50%	171
Two	41.26%	170
Three	10.92%	45
More than three (please specify)	3.64%	15
Total		412

Q4 How many of these are parked on the street? (Please select one option only)

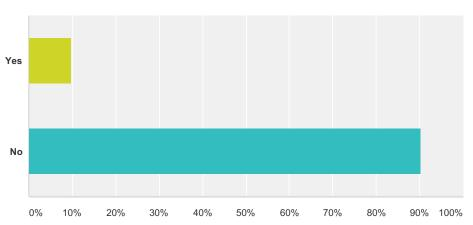
Answered: 412 Skipped: 11



Answer Choices	Responses	
None	49.51%	204
One	36.41%	150
Two	11.65%	48
Three	2.18%	9
More than three (please specify)	0.24%	1
Total		412

Q5 Is there a registered Blue Badge holder at this address? (Please select one option only)

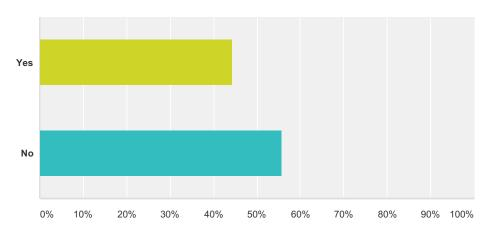




Yes	9.86%	41
No	90.14%	375
Total		416

Q6 Do you regularly find it difficult to find a space to park in your road? (Please select one option only)

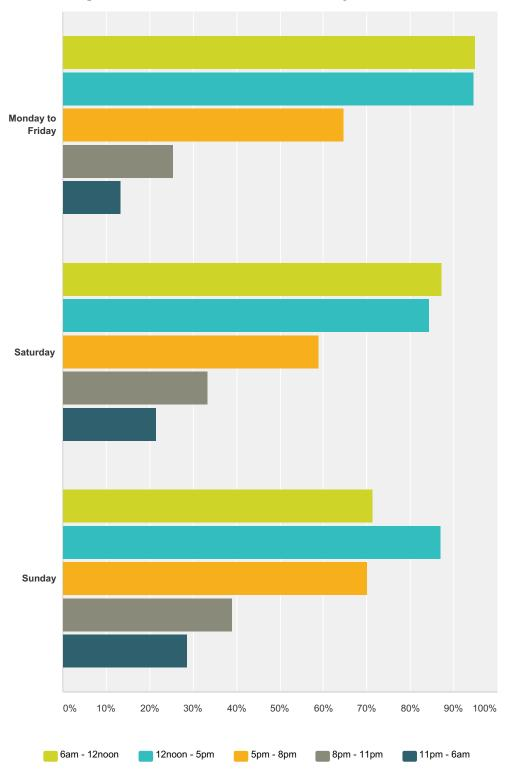




Answer Choices	Responses	
Yes	44.20%	183
No	55.80%	231
Total		414

Q7 If yes, when do these problems mainly occur? (Please select all that apply)

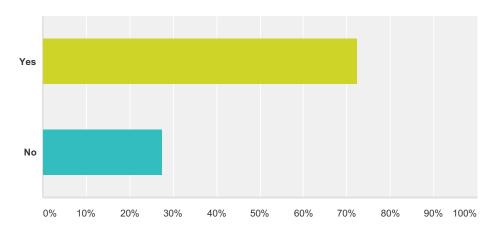
Answered: 182 Skipped: 241



	6am - 12noon	12noon - 5pm	5pm - 8pm	8pm - 11pm	11pm - 6am	Total Respondents
Monday to Friday	95.03%	94.48%	64.64%	25.41%	13.26%	
	172	171	117	46	24	18
Saturday	87.25%	84.31%	58.82%	33.33%	21.57%	
	89	86	60	34	22	103
Sunday	71.43%	87.01%	70.13%	38.96%	28.57%	
	55	67	54	30	22	7

Q8 Do you ever have to park in neighbouring roads because there is no space in your own road? (Please select one option only)

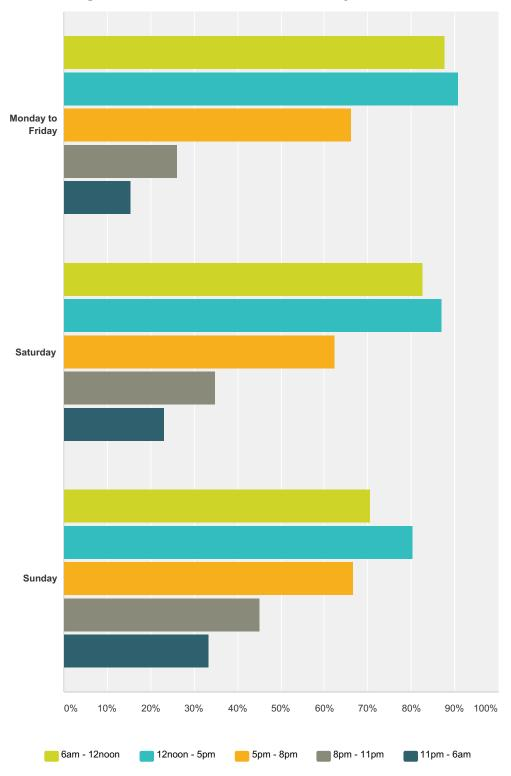
Answered: 182 Skipped: 241



Answer Choices	Responses	
Yes	72.53%	132
No	27.47%	50
Total		182

Q9 When does this mainly occur? (Please select all that apply)

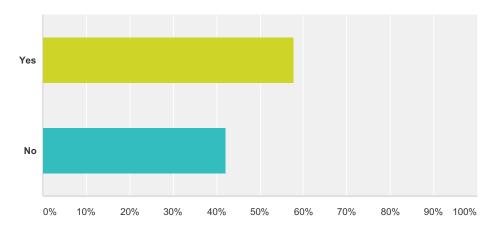
Answered: 130 Skipped: 293



	6am - 12noon	12noon - 5pm	5pm - 8pm	8pm - 11pm	11pm - 6am	Total Respondents
Monday to Friday	87.69%	90.77%	66.15%	26.15%	15.38%	
	114	118	86	34	20	130
Saturday	82.61%	86.96%	62.32%	34.78%	23.19%	
	57	60	43	24	16	69
Sunday	70.59%	80.39%	66.67%	45.10%	33.33%	
	36	41	34	23	17	51

Q10 Do you find that vehicles are regularly parked obstructively, unfairly and/or inconsiderately in your road? (Please select one option only)





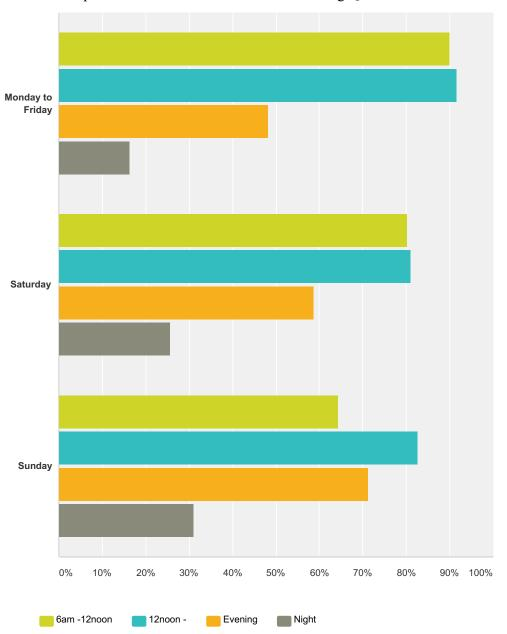
Answer Choices	Responses	
Yes	57.77%	238
No	42.23%	174
Total		412

Q11 If yes, please give details: (Please type in your answer)

Answered: 223 Skipped: 200

Q12 When do these problems mainly occur? (Please select all that apply)

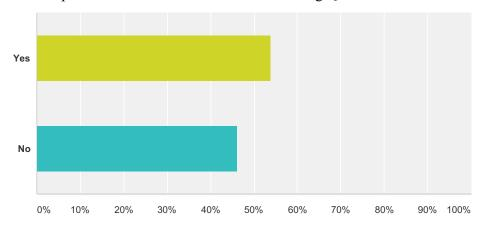
Answered: 229 Skipped: 194



	6am -12noon	12noon -	Evening	Night	Total Respondents
Monday to Friday	89.91%	91.67%	48.25%	16.23%	
	205	209	110	37	228
Saturday	80.17%	80.99%	58.68%	25.62%	
	97	98	71	31	121
Sunday	64.37%	82.76%	71.26%	31.03%	
	56	72	62	27	87

Q13 Do you find it difficult to turn at junctions in your road due to parked vehicles? (Please select one option only)

Answered: 407 Skipped: 16



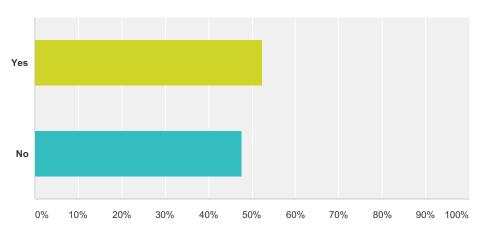
Answer Choices	Responses	
Yes	53.81%	219
No	46.19%	188
Total		407

Q14 If yes, please specify which junctions: (Please type in your answer)

Answered: 10 Skipped: 413

Q15 Do your visitors have problems parking in your road? (Please select one option only)

Answered: 406 Skipped: 17



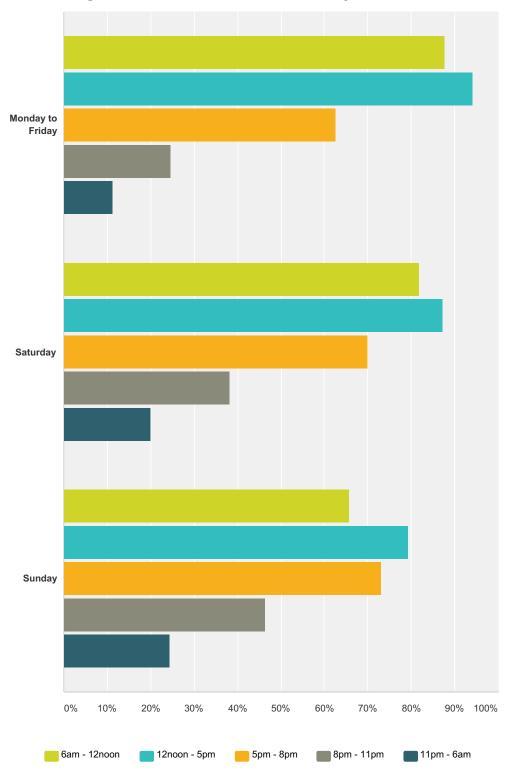
Answer Choices	Responses	
Yes	52.46%	213
No	47.54%	193
Total		406

Q16 If yes, please give details: (Please type in your answer)

Answered: 191 Skipped: 232

Q17 When do these problems mainly occur? (Please tick all that apply)

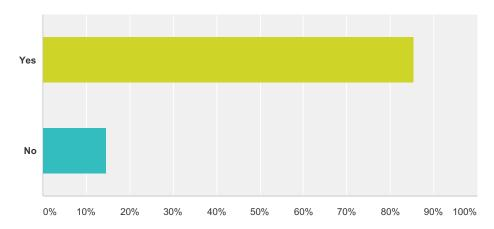
Answered: 208 Skipped: 215



	6am - 12noon	12noon - 5pm	5pm - 8pm	8pm - 11pm	11pm - 6am	Total Respondents
Monday to Friday	87.68%	94.09%	62.56%	24.63%	11.33%	
	178	191	127	50	23	203
Saturday	81.82%	87.27%	70.00%	38.18%	20.00%	
	90	96	77	42	22	110
Sunday	65.85%	79.27%	73.17%	46.34%	24.39%	
	54	65	60	38	20	82

Q18 When parking, do you experience problems on a regular basis from any outside public or business facilities in close proximity to your road? (For example, schools, hospitals/medical centres, parks and recreation centres, public transport services, shops and restaurants, etc)





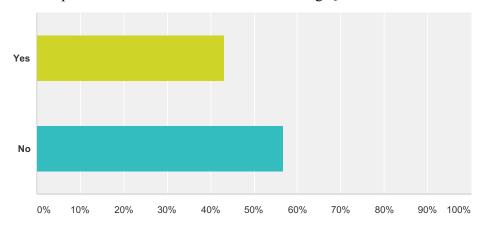
Answer Choices	Responses	
Yes	85.39%	187
No	14.61%	32
Total		219

Q19 If yes, please give details.

Answered: 184 Skipped: 239

Q20 Are you happy with the current parking situation in your road? (Please select one option only)

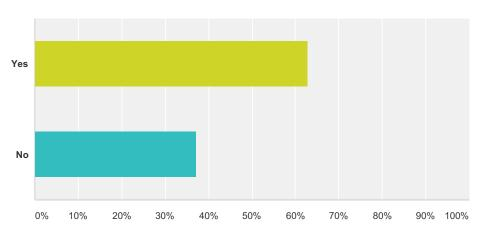
Answered: 401 Skipped: 22



Answer Choices	Responses	
Yes	43.14%	173
No	56.86%	228
Total		401

Q21 Would you like parking issues in your road to be investigated further? (Please select one option only)

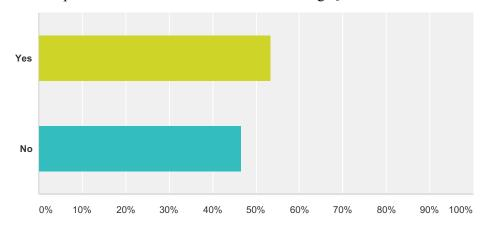
Answered: 403 Skipped: 20



Answer Choices	Responses	
Yes	62.78%	253
No	37.22%	150
Total		403

Q22 Would you like your road to be included as part of a Controlled Parking Zone? (Please tick one option only)

Answered: 397 Skipped: 26



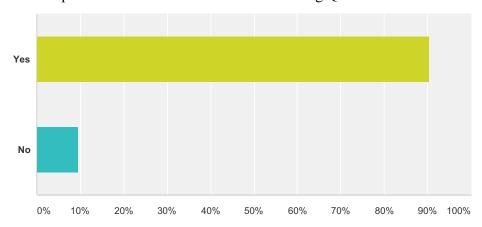
Answer Choices	Responses	
Yes	53.40%	212
No	46.60%	185
Total		397

Q23 If you have any further comments and suggestions regarding parking in your road, or if you have any parking issues elsewhere in the area (see plan of consultation area enclosed) that you would like to raise relating to this questionnaire, please use the space provided below: (Please type in your answer)

Answered: 232 Skipped: 191

Q24 Do you think the questionnaire has met the criteria mentioned above and enabled you to get your views across? (Please tick one option only)

Answered: 393 Skipped: 30



Answer Choices	Responses	
Yes	90.33%	355
No	9.67%	38
Total		393

Q25 Please give us your comments: (Please type in your answer)

Answered: 169 Skipped: 254